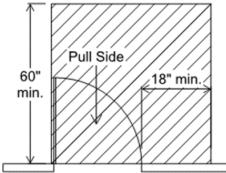


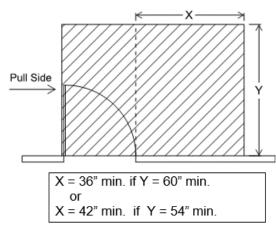
## **Accessibility and Door Clearances**

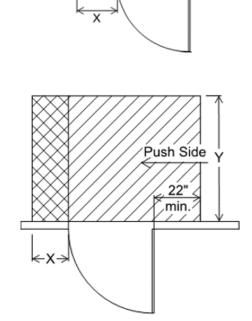
This Tip Sheet reflects code requirements of the 2018 International Building Code (IBC) and ICC A117.1-2009 with Washington State Amendments.

## **Front Approaches**



## **Hinge Side Approaches**





Push Side

48"

min.

Y = 48" min. and X = 12" min. if door has a latch and a closer.

X =12" min. if the door has both a

closer and a latch.

If there is no closer

or latch X is not

required.

Y = 42" min. and X is not required if there is no closer or latch on the door.

## Latch Side Approaches

